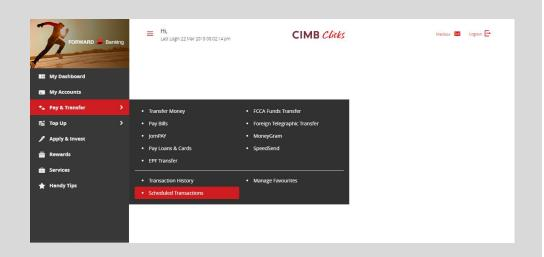
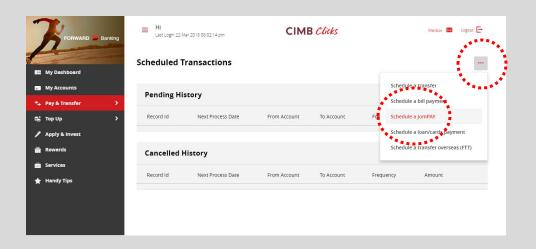
## Quick Guide: How to schedule a recurring JomPAY payment?




Click Pay & Transfer
Select Scheduled Transactions



2

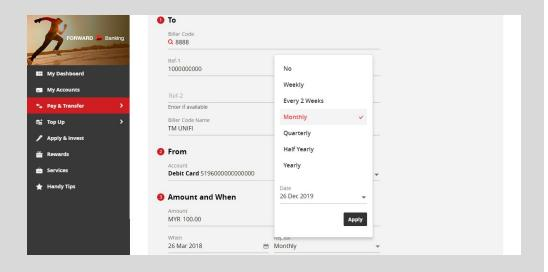
Click the quick link button on the right Select **Schedule a JomPAY** 

## Quick Guide: How to schedule a recurring JomPAY payment?





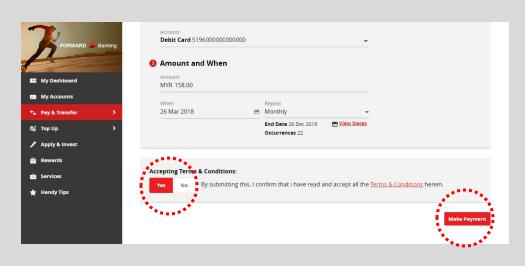
Click on to **search** button to retrieve your favourite bill, OR click **Proceed** to add a new bill.





Complete the **Biller's details**Choose a funding **Account**Enter payment **Amount**Select payment **Date**Set **Repeat** payment frequency

## Quick Guide: How to schedule a recurring JomPAY payment?







Toggle the acceptance button to **Yes** to accept T&C Click **Make Payment** 



And it's done!